



SUCCESS WITH EVERY JOURNEY



THE ICON THAT REVOLUTIONISED THE WORLD

In 1953, JCB introduced one of the most pioneering machines to ever enter the market. The MK I excavator had a loader mounted on the front and a hydraulic excavator fitted to the rear. It was the world's first backhoe loader; one machine that could perform a variety of jobs.

Today, I out of every 2 backhoes sold across the globe is a JCB.

Over the decades, the world's most iconic machine has constantly evolved to meet its customers' changing demands.













AT JCB, WE KEEP INDIA FIRST SALUTING THE TRUST OF 4 LAKH FAMILIES

BHAPAT KA JCB

As we celebrate a historic milestone of 4 00 000 + JCB Backhoe Loaders sold, JCB is proud and humbled to be the first choice of entrepreneurs in India. By enabling livelihoods, JCB Backhoe Loaders are not just helping build the new India of our dreams, but ensuring the vision of atmanirbhar truly rests in the hands of every Indian.

#ProudToBePartofJCBFamily



SUCCESS WITH EVERY JOURNEY

OL4CAF 4943

Introducing the NEW CEV Stage IV JCB 3DX PLUS



Wherever your dreams take you, reach for success with a JCB Backhoe Loader. Incorporating state-of-the-art technology to take on multiple challenges, the JCB Backhoe Loader matches your ambitions step by step. Empower yourself with a machine that powers your dreams.



MAD MADE FOR SUCCESS.

males

Introducing the **NEW** CEV Stage IV ecoMax Engine.

Efficient | Reliable | Simple



















I High swirl design for better combustion, no after treatment required.

Sturdy design of bedplate, robust fuel filtration system and IP69 connectors make the engine durable and reliable.

E High performance and more power with turbocharger.

ENGINEERED FOR SUCCESS

JCB ecoMAX 444 is one of the efficient & reliable engines in construction industry. The combination of CRDI technology with high pressure fuel line & swirl design in combustion chamber reduces the complicity & manages to achieve the CEV Stage IV norms value efficiently without after treatment.

A fuel efficient engine with CRDI Technology- low SFC, I 6 valves effort and improved swirl for cleaner combustion.

E Higher performance due to high torque at low speed. EGR with 2 stage cooling mechanism and turbocharger with Waste Gate Technology (WGT).

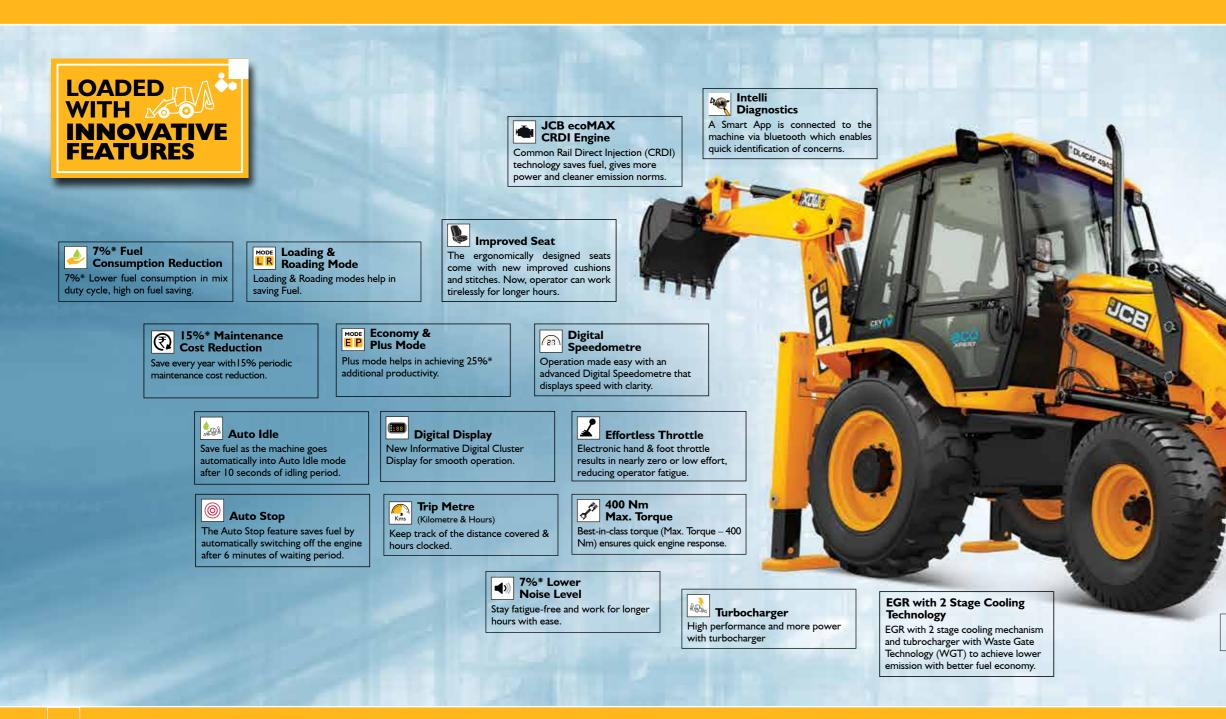
E The engine is designed and tested rigorously to adapt to Indian conditions for more than 1,00,000 cumulative hours.

Common Rail Direct Injection (CRDI) technology saves fuel, gives more power and cleaner emission norms.

E Highly effective sensors to continuously monitor engine health.



JCB



Well Tested 1,00,000+ Cumulative Hours

The engine is designed and tested rigorously to adapt to Indian conditions for more than 1,00,000 cumulative hours.

Feed Pump

No priming required, no possibility of air in fuel system making engine more durable.

Robust Fuel Filtration System 2 & 5 Micron Filter

The pre-filter of 5 micron with water separator & main filter of 2 micron filter elements are specially engineered media technology with a proper mixture of glass fiber & synthetic media.

Crank Case Ventilation (CCV)

Crank Case Ventilation System reduces oil wastage, lowering maintenance cost.



Provides assistance to operator to see rearwards.

Powered by

UCB ENGINE ecomax



Redesigned Roof

New stylised roof for better rainwater management increasing uptime in rainy seasons.

LiveLink 4.0

Advanced LiveLink, an innovation that gives you the additional facility of data analytics about the operational behaviour of your machine.

Robust Hydraulic Filtration with Clog Indication Longer hydraulic components life.

> Improved Bedplate Design Sturdy construction.

LED Rear Work Lamp#

LED rear work lamps for improved visibility at night.

Forged Crankshaft Better life of crankshaft.

*Available as an accessory at JCB authorized dealerships.*Against the outgoing 3DX ecoXcellence tested under controlled environment. T&C Apply.

SUCCESS WITH EFFICIENCY

7%* lower fuel consumption in mix duty cycle, more saving.

The advanced CEV Stage IV JCB ecoMAX engine with CRDI Technology is fuel efficient.

■ The two stage EGR cooler & 16 valves system allow better combustion & exhaust.

Variable Displacement Pump is programmed to control the flow depending on the load to minimise the hydraulic losses.

Excavation modes to optimise the fuel consumption as per jobs.

Economy mode & variable pump manage the flow based on pressure, achieving lower fuel consumption with optimum productivity

Z The Auto Stop feature saves fuel by automatically switching off the engine after 6 minutes of waiting period.

Save fuel as the machine goes automatically into Auto Idle mode after 10 seconds of idling period.











applications.

Loading & Roading modes help in saving fuel.

travel.

eco mode.

*Against the outgoing 3DX ecoXcellence tested under controlled environment. T&C Apply

SUCCESSFUL PERFORMANCE & PRODUCTIVITY

Best-in-class torque (Max. Torque - 400 Nm) ensures quick engine response & gives ability to work in hard

Plus mode helps in achieving 25%* additional productivity over eco mode.

Loading mode for re-handling & Roading mode for

Standard Mode - In plus mode if the engine operates up to 1500 rpm, the productivity will be higher than

Striable Displacement Hydraulic Pump reduces hydraulic losses and fuel consumption.







ndicative grap productivity ir Eco, Standard Plus modes.	1	
ECONOMY MODE	STANDARD MODE	PLUS MODE

Graph of flow showing

Roading mode - 30lpm Loading mode - Maximum flow-

high productivity

LOADING Max. flow available ROADING Save MODE Fuel

ecoXcellence tested under controlled environment. T&C Apply. BDX

RELIABLE AND DURABLE SUCCESS

TESTED

FOR INDIAN CONDITIONS

DESIGNED 8

Robust engine designed and tested rigourously across India in every condition for 3 years and more than 1,00,000 cumulative hours.

New JCB ecoMAX engine has best fuel filtration system. The pre-filter of 5 micron with water separator & main filter of 2 micron filter elements are specially engineered media technology with a proper mixture of glass fiber & synthetic media

Glass fiber is intact & won't lose fibers as compared to cellulose media

Improved hydraulic filtration system.

cron



Efficient | Reliable | Simple





micron secondary

ilter₄



RELIABLE AND DURABLE SUCCESS

The boom and dipper is designed to perform heavy-duty work in arduous region.

☑ Loader arm is designed in D Shape, the side plate is inside & channels are outside. It resists the twisting while entering in pile making it ideal for tough applications.

■ The "H" section has a bigger cross sectional area & more welding area, making it a sturdier & reliable loader arm joint section.

JCB 'Q' brakes are quick and reliable . The hydraulically actuated, dual line and self adjusting (compensated) brakes pedal reduce operating force for effective braking.

The multi-disc type brakes on rear axle are immersed in oil and require low maintenance as they are well protected from dirt, water, etc.

The chassis is engineered to be durable and robust making it fit for demanding situation.

2000 bar high pressure fuel injection for robust fuel system to work efficiently in any harsh operating environment and maintain emission limits.

Durable, dust & water-proof IP69 connectors for all electrical harness.
















Engine Hi-Pressure Injector







1 The new cabin has two door access with more space, liveable cabin and plenty of legroom.

Nearly zero effort to low effort hand throttle lever for smooth operation. It is low on maintenance as zero adjustment is required and there is no wire for

Independent steering pump provides quick response to movement of steering wheel. The twin-cylinder gives equal turn on both sides making the operator confident

The tinted front windscreen keeps the cabin cooler & protected from sun glare.

The 6-duct air-conditioned cabin* keeps the operator productive and fatigue-free even in hot and harsh weather conditions.

The bluetooth stereo can be connected to mobile, now pick-up any call with ease and style.

Redesigned roof is more durable with better visibility during monsoon and rainwater management, the rainwater travels along the cabin pillars.

E The ergonomically designed seats come with new improved cushions and stitches. Now, operator can work tirelessly for longer hours.









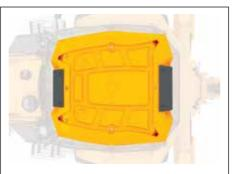
New stylish LED rear work lamp[#] gives better visibility in excavation application. It consumes less power, therefore, comparatively lesser fuel consumption



Ergonomically placed levers that are column mounted. The electric reversing shuttle switch can change machine direction while allowing operator to keep hands on the steering wheel.



- Internal rearview mirror Improved rear visibility.
- Excellent ventilation Partial or full opening of both front and rear side windows.

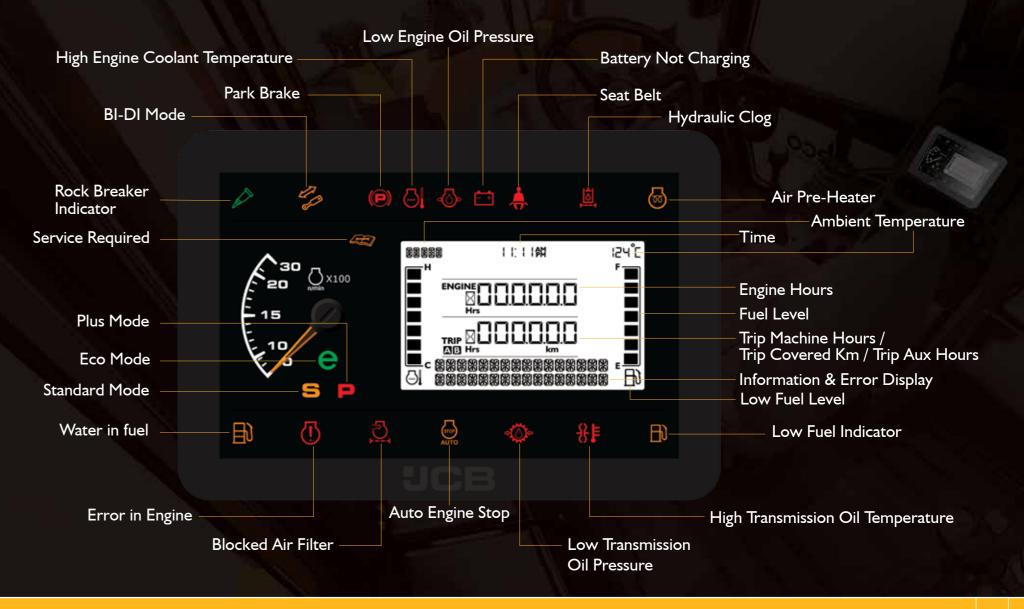


Redesigned roof is more durable with better visibility during monsoon and rainwater management, the rainwater travels along the cabin pillars.



[#]Available as an accessory at JCB authorized dealerships.

New Informative Digital Cluster Display





INTRODUCING THE **NEXT GENERATION**

CONNECTED.

INTELLIGENT.

SAFE.



LiveLink is an advanced telematics technology which helps you monitor and manage your machine fleet remotely from anywhere in the world via web or your smartphone.

Power of LiveLink: With LiveLink you can reduce fuel cost, optimise machine, operator performance, proactively manage service and maintenance to maximise uptime. Stay connected to your machines via remote monitoring, experience new levels of control and efficiency with LiveLink.

SERVICE



Service reminder: Reminds you when the service of your machine is due; the reminder helps you plan your work



Machine data backup: Helps to maintain the records of past services in an organised manner.



Critical machine health alerts: Lets you know the inside of your machine from a faraway location. Helps in taking proactive measures to avoid breakdown through alerts.

OPERATION



Fuel level information: View fuel usage of your machine, which helps in analysing your machine's fuel consumption, thus, helping you improve efficiency and saving on fuel. It also reports any sudden fuel level decrease.



Machine utilisation reports: Maintains machine usage record and helps you analyse & optimise utilisation of the machine.



Engine status: Informs you if your JCB machine's engine is switched ON or OFF.

SECURITY



GPS tracking: Tells you the exact location of your machine on a map.



Tow away alerts: Help you save your machine from intruders and possible towaways.



perating hours: Lets you control the machine operation n permitted time frame.



ofencing: Lets you keep your machine within the allocated area of work.

+ HARDOK	XTE028320	197
-	n (14) -	
Veralization Report		
Document Plane		The Party of Lot
-		12.
· free floor	1.000	0.319
	3.1.64	111.0
	-	
-	na () na ()	n (m. 144





1achine Compass Analyse operator behaviour with reports for the time spent in forward. reverse and neutral states.



Know specific attachment utilisation. loading excavation breakup and loading details for maximum productivity with minimum cost.

VERSATILE SUCCESS

JCB 3DX PLUS-4WD BACKHOE LOADER

The legendary performance of the JCB Backhoe Loader is now available with a range of 4WD variants - the versatile machines that ease groundwork for various applications as diverse as re-handling, hopper feeding, ramping, site stripping and dozing.







Key Application

CRUSHER	SAND MINING	MATERIAL RE-HANDLING	
SOLID WAST	E MANAGEMENT	RIVER-BED MINING	RMC

*Against the current 3DX Plus 2WD vs 4WD in loading application, tested under controlled environment. T&C Apply.

45%^{*} Higher Dump Height for Better Reach Easy to load materials in high body trucks No need of ramp for loading upto 4.0m height trucks 4WD for better productivity & fuel efficiency

1

JCB 3DX PLUS-4WD WITH HIGH DUMP BUCKET

High Dump Bucket, Higher Reach.

EXE

*Against the current 3DX Plus 2WD vs 4WD in loading application, tested under controlled environment. T&C Apply METRE

LOW ON MAINTENANCE, HIGH ON SUCCESS.

Save every year with I 5% periodic maintenance cost reduction.

E JCB's innovative hydraulics system & filtration keep hydraulic oil very clean, extending its change period from 2,000 hours to 4,000* hours.

Digital visual warning system for any malfunction along with alerts & description, which can be specified to service engineer before his arrival on the site.

Improved hydraulic return filtration system.

E Hydraulic Filter Clogging Indicator - Higher life of hydraulic components.

E Feed Pump - No manual priming required, no chance of air intake in fuel feed pipe, make engine durable.

Crank Case Ventilation System - Reduce oil wastage, lowering maintenance cost.

Expansion Tank - Easy to check coolant level.





HYDRAULIC OIL CHANGE PERIOD 40000hrs.

*Against the outgoing 3DX ecoXcellence tested under controlled environment. T&C Apply.



SUCCESS WITH PROMPT SERVICE



EXTENSIVE CUSTOMER SUPPORT NETWORK

With 700+ outlets, JCB has widely spread and prompt support system in the construction industry.

One Shop Solution-JCB manufactures all major parts of its machine which are readily available at its dealerships & outlets ensuring rapid customer service support.

4000+service engineers are trained & certified for CEV Stage IV machines, thereby, quickly resolving any customer concern.



SMART & DIGITAL SUPPORT

Assured parts supply

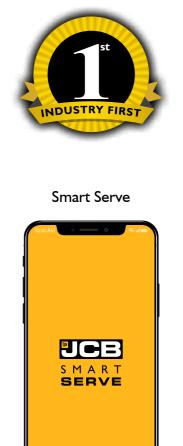


JCB in India has built a robust logistics and supply management chain across the country that facilitates the provision of parts for all machines in the shortest time. Customers can now get JCB genuine parts easily and conveniently through its mobile app.

Download from:








Our service engineers are equipped with Smart Serve technology which enables JCB to send the nearest engineer to the machine, ensuring maximum uptime.

Download from:

Decogle Play



Be assured of your JCB machine's service, operation and security parameters with the advanced telematics technology - LiveLink and now with the all new LiveLink mobile app, monitor your machine anytime, anywhere with just a touch.

Download from:















GIVE YOUR MACHINE EXTENDED WARRANTY AND CARE.

• JCB Careplus is an extended warranty programme that comes into effect after the machine's standard warranty

• JCB Careplus can be purchased within the 1st year from the sale of the machine.

• The programme offers you peace of mind and saves your maintenance cost even after your machine's standard warranty expires.

BENEFITS OF JCB CAREPLUS



*Varies on JCB Careplus package selected. **All services completed in line with the JCB recommended service interval schedule.



Extended Warranty Programme

EXTENSIVE PARTS SUPPORT

JCB genuine parts offer a comprehensive machine protection solution.





JCB LOYALTY PROGRAMME

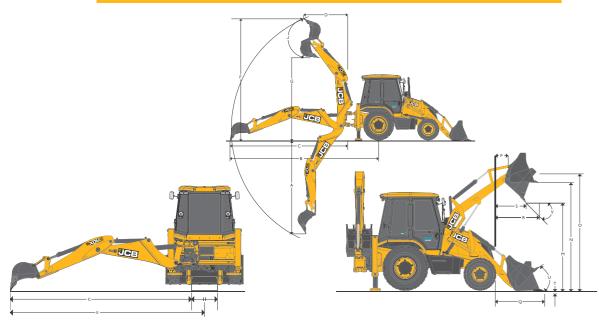


Our loyalty programme is a reflection of our brand promise and our constant endeavour to offer you more than your expectations.

Instant membership card | Welcome kit Reward points | Extended benefits Special programme features

SPECIFICATIONS

PERFORMANCE DIMENSIONS



STATIC DIMENSIONS



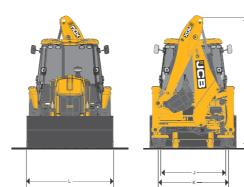
А	Overall length	m	5.90 (19-4)
В	Wheelbase	m	2.17 (7-1)
С	Slew centre to rear axle centre	m	I.32 (4-4)
D	Minimum ground clearance	m	0.31 (1-0.2)
Е	Slew ground clearance	m	0.51 (1-8)
G	Height to top of cab	m	2.87 (9-5)
Н	Overall height	m	3.61 (11-10)
J	Track width - Rear	m	I.73 (5-8)
К	Track width - Front	m	1.86 (6-1)
L	Width over bucket	m	2.35 (7-9)

EXCAVATOR PERFORMANCE

А	Max. dig depth	m	4.77 (15-8)
В	Reach-Ground level to rear wheel centre	m	6.72 (22.1)
С	Reach-Ground level to slew centre	m	5.40 (17-9)
D	Reach at full height to slew centre	m	2.74 (8-12)
Е	Side reach to centre line of machine	m	6.02 (19-9)
F	Max. working height	m	5.97 (19-7)
G	Max. load over height	m	4.18 (13-9)
н	King post travel	m	I.06 (3-6)
J	Bucket rotation - Power	deg	185
	Bucket tear out force	kgf	5959
	Dipper tear out force	kgf	3257
	Lift capacity to bucket pivot at full reach (No bucket fitted) (SAE J31) (Data with standard dipper)	kg	1490
	Standard bucket capacity	cu.m	0.26 (9.18)
	Standard bucket width	m	0.79 (2-7)

LOADER PERFORMANCE

М	Dump height	m	2.74 (8-12)
	1 0		()
Ν	Load over height	m	3.32 (10-11)
0	Pin height	m	3.54 (11-7)
Ρ	Pin forward reach	m	0.25 (0-10)
Q	Reach at ground	m	I.42 (4-8)
R	Max. reach at full height	m	1.15 (3-9)
S	Reach at full height - Bucket dumped	m	0.78 (2-7)
Т	Below ground level dig depth	m	0.07 (0-3)
U	Rollback at ground	deg	45
۷	Dump angle	deg	38
	Shovel breakout force	kgf	5272
	Loader arm breakout force	kgf	5635
	Payload	kgf	1800
	Standard shovel	cu.m	1.1 (38.85)









SPECIFICATIONS

ENGINE

JCB 444,CRDI 55kW CEV Stage IV Engine, 4 cylinder, water cooled, Turbocharged with EGR Diesel Engine Displacement : 4.4 L

- Gross power : 55kW (74hp) @ 2200 rpm
- Max torque : 400Nm @ 1200 rpm

TRANSMISSION

The JCB synchroshuttle transmission provides superb drive power in all conditions. It consists of a 4-speed, fully synchromesh, smooth shift gear box with integral torque convertor and electrically operated reversing shuttle.

• Easy-to-use, column mounted electric reversing shuttle switch can change machine direction while allowing the operator to keep hands on the steering wheel, leading to fast cycle time.

• The pedals' layout and conventional 4-pattern gear lever with transmission disconnect switch adds to the overall ease of operation. On-the-move gear changes are possible.

• Bigger effortless foot throttle pedal.

Torque converter stall ratio is 3.01:1.

AXLES

• Rear : Drive axle rigidly mounted, incorporates JCB Max-Trac torque proportioning differential, driven by short prop shaft from gear box.

• Front : Steer axle, centrally pivoted, with oscillation angle of I6°.

BRAKES

• Service : JCB 'Q' brakes, hydraulically actuated, dual line, self adjusting (compensated), oil immersed, multi-disc 3r type on the rear axle, well protected from dirt, water etc. requiring no maintenance. Operated through independent pedals linked together for normal use.

· Two independently operatable foot pedals enable machine to manoeuvre in tight spaces.

· Parking : Hand operated, disc brakes on rear axle input disc.

STEERING

Power track steering rod system provides equal turn steering & quick response with less operating force.

• Working pressure 2 320 p.s.i. (160 bar)

• Oil supply from steering pump passing through suction strainer & return line filter.

ELECTRICALS

130 Ampere-hour 12 Volts battery system with alternator and full road lighting.

	TYRES
:	9 x 16 - 16 PR

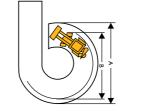
Front

Rear

16.9 x 28 - 12 PR (Industrial)

TURNING CIRCLE

Inner wheels braked				
A* Outside loader bucket	m	8.64 (28-4)		
B Outside wheels	m	6.20 (20-4)		
Inner wheels not braked				
A* Outside loader bucket	m	11.6 (38-1)		
B Outside wheels	m	8.94 (29-4)		



* Standard bucket in travel position

SPEED

Gear	Forward km/hr	Reverse km/hr
st	6.5	6.5
nd	10.5	10.5
rd	19.8	Not recommended
th	36	Not recommended

(Above is with standard tyres & assuming zero torque converter slip@ 2000 rpm)

HYDRAULICS

3915 p.s.i. (270 Bar) system ; Pump flow : 114 lpm at 2000 rpm.

Filtration through suction strainer and return line 'JCB Filtromatic Filter'

SHIPPING WEIGHT

7 510 kg

	SERVICE	
		System
Hydraulic system	:	92 L
Fuel tank	:	128 L
Engine coolant	:	20.5 L
Engine oil	:	15 L
Transmission	:	17.5 L
Rear axle	:	20 L

CABIN

- Tinted cab glasses provide excellent all round visibility & sun protection.
- Sunscreen on front windscreen enables operator to focus Rock breaker while working at full height e.g. truck loading.
- · Option of air conditioning in cabin for rested operator in hot weather conditions.
- Auto idle and auto shut-off for fuel saving.
- A fully adjustable suspension seat combined with ergonomically positioned controls and soft touch steering wheel & standard fit Bluetooth enabled music system#.
- Cab provides easy 'walk through' two door access. Other features include seat belt, large convex rearview mirror • Auger inside cabin, interior light, front screen wiper, cabin fan, front and rear horn, hazard warning system and tool box.
- Instrumentation panel is positioned on the right hand side Cold start kit and includes engine speed, engine hours, fuel level, water temperature and mobile charger, service reminders, date, time, ambient temperature, tripmeter (hours & kilometres) and error codes display for machine diagnostics. Easily visible while operating at both ends.
- · Audio and visual fault warning system for alternator charge, coolant temperature, engine oil pressure, blocked air filter, transmission oil pressure and temperature and hand-brake on.
- LED work lamp# on excavator end for better night time visibility and safety.
- · New stylish roof with improved rainwater management system

LIVELINK

Advanced telematics technology that enables to monitor and manage machines remotely by providing information:

- Service : Routine maintenance information and alerts Operation : Health alerts & usage data
- Security : Machine location & movement data

OPTIONS

- Excavator buckets capacities: 0.06 cu.m. 0.09 cu.m. 0.12 cu.m & 0.18 cu.m
- 6-in-l clam shovel bucket to doze, dig, grade, backfill, grab and load (I.0 cu.m)
- High dump configuration
- Ditch cleaning bucket
- Taper ditch bucket
- Square hole bucket
- Ripper tooth
- 4WD
- JCB extending dipper Provides up to Im of extra reach when compared with the standard dipper.
- Heavy-duty rear tyres 14x25
- Intelli-dig

Dealer's Stamp:

All dimensions, weights and timings are variable within 1.5%, JCB reserves the right to change specifications without prior notice

The pictures used and facts given are graphic representations and approximate values. The actual color and numbers may vary.

20

Dealer's stamp:

JCB INDIA LIMITED (Registered office)

B-1/I-1, 2nd Floor, Mohan Co - operative Industrial Estate, Mathura Road, New Delhi - 110 044 For more information call our toll free no. **1800-1037-386**

🛛 Website: www.jcb.com 🕴 Follow us: 🗗 💟 🖸 🞯 in /JCBIndiaLtd

©2009 JCB Sales. All rights reserved. No part of this publication may be reproduced, stored in a retrieval system, or transmitted in any form or by any other means, electronic, mechanical, photocopying or otherwise, without prior permission from JCB Sales. All references in this publication to operating weights, sizes, capacities and other performance measurements are provided for guidance only and may vary dependant upon the exact specification and usage of machine. They should not therefore be relied upon in relation to suitability for a particular application. Guidance and advice should always be sought from your JCB Dealer. JCB reserves the right to change specifications without notice. Illustrations and specifications shown may include optional equipment and accessories. The JCB logo is a registered trademark of J C Bamford Excavors ltd.



infinity / November- 2022